

FOR LEASE > IN PRIME NORTHWEST SLABTOWN DISTRICT

RENDERING

Slabtown Center has undergone a full building renovation. The renovation includes a new gym, conference rooms, bike hub, among other renovations. The redeveloped office space includes up to 35,000 SF of office space total.

ADDRESS

2055 NW Savier Street, Portland, OR

AVAILABLE SPACE

RETAIL 2: 1,026 RSF

RENTAL RATE

Flexible terms for qualified tenants!

TRAFFIC COUNTS

NW Thurman St @ 22nd - 17,740 ADT ('18) NW 21st @ Savier St - 4,714 ADT ('18)







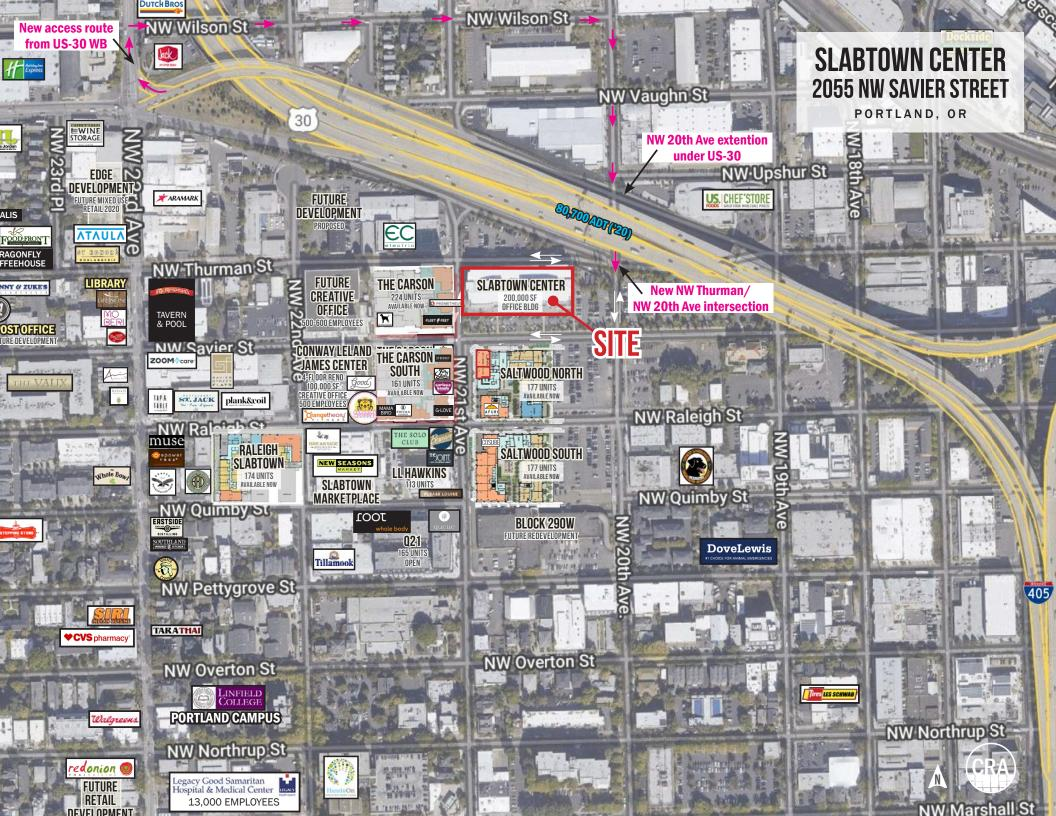
HIGHLIGHTS

- Features open air operable windows
- Ideal for a café, bar or coffee shop looking for a daytime "built-in" established office clientele with nearby residential customers.
- Interior office building access along with exterior entry access provides for a truly integrated opportunity.
- Neighboring tenants include: New Seasons Market, Root Whole Body, Orange Theory, Good Coffee, Breakside Brewery, Mama Bird, G-Love, Pistils Nursery, Carioca Bowls, Fleet Feet, Afuri, Proof Portland, Fifty Licks, Good Dog PDX and Winery at Manzanita among others.
- Available now!



Kathleen Healy 503.880.3033 | kathleen@cra-nw.com **Ashley Heichelbech** 503.490.7212 | ashley@cra-nw.com

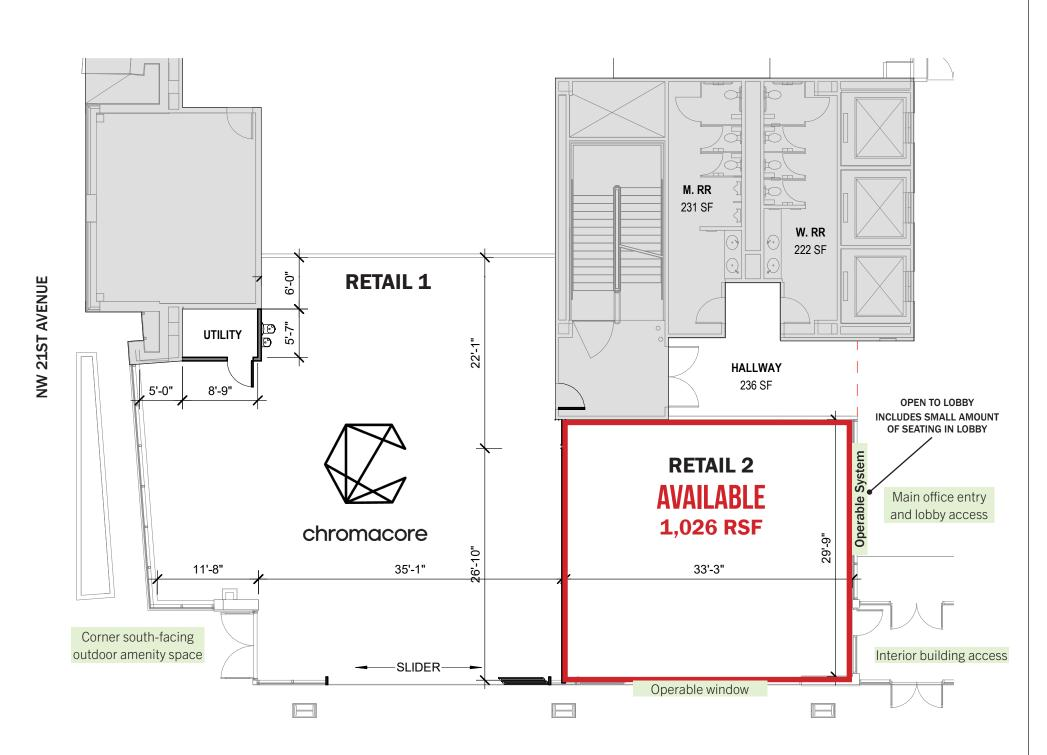
503.274.0211 www.cra-nw.com



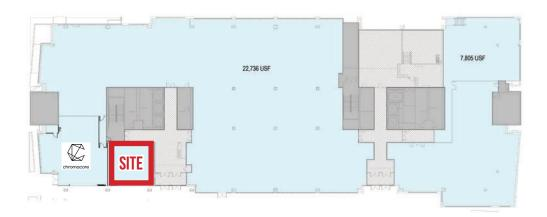
SLABTOWN CENTER 2055 NW SAVIER STREET

PORTLAND, OR

RETAIL SITE PLAN



BUILDING PLAN







SLABTOWN CENTER 2055 NW SAVIER STREET

DEMOGRAPHIC SUMMARY

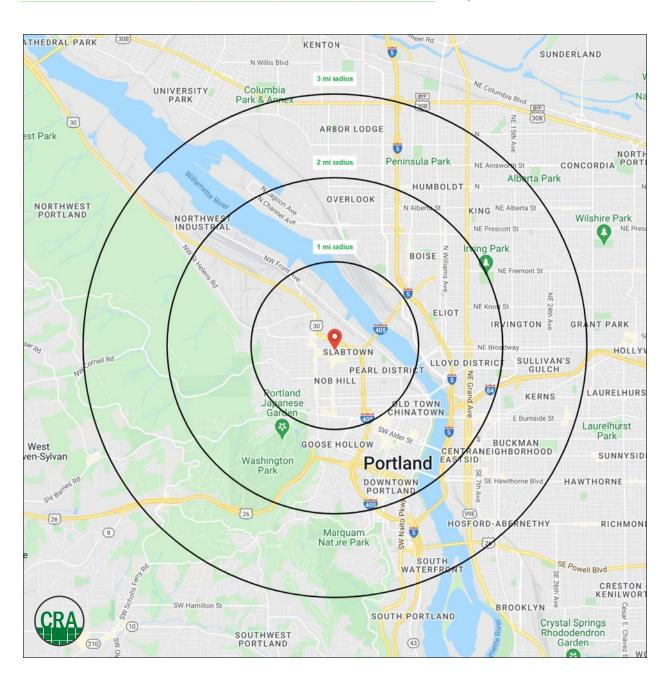
PORTLAND, OR

Source: Regis – SitesUSA (2022)	1 MILE	2 MILE	3 MILE
Estimated Population 2021	31,056	84,237	166,145
Projected Population 2026	34,447	94,141	180,610
Average HH Income	\$110,384	\$96,281	\$106,101
Median Home Value	\$663,837	\$606,792	\$590,135
Daytime Demographics 16+	50,330	194,549	276,196
Some College or Higher	90.1%	86.3%	87.0%

\$663,837

Median Home Value 1 MILE RADIUS

37.4 Median Age 1 MILE RADIUS



Summary Profile

2010-2020 Census, 2021 Estimates with 2026 Projections Calculated using Weighted Block Centroid from Block Groups



Lat/Lon: 45.5353/-122.694

Slabtown Center	1 mi	2 mi	3 mi
Portland, OR 97209	radius	radius	radius
Population			
2021 Estimated Population	31,056	84,237	166,145
2026 Projected Population	34,447	94,141	180,610
2020 Census Population	30,790	84,485	165,717
2010 Census Population	22,818	64,077	131,802
Projected Annual Growth 2021 to 2026	2.2%	2.4%	1.7%
Historical Annual Growth 2010 to 2021	3.3%	2.9%	2.4%
2021 Median Age	37.4	37.3	37.4
Households			
2021 Estimated Households	20,346	48,845	87,554
2026 Projected Households	23,082	55,899	98,168
2020 Census Households	19,934	48,580	87,078
2010 Census Households	14,749	35,853	67,565
Projected Annual Growth 2021 to 2026	2.7%	2.9%	2.4%
Historical Annual Growth 2010 to 2021	3.5%	3.3%	2.7%
Race and Ethnicity			
2021 Estimated White	78.4%	71.0%	71.8%
2021 Estimated Black or African American	2.6%	7.4%	7.8%
2021 Estimated Asian or Pacific Islander	6.9%	7.1%	6.3%
2021 Estimated American Indian or Native Alaskan	0.7%	1.0%	0.9%
2021 Estimated Other Races	11.4%	13.5%	13.2%
2021 Estimated Hispanic	8.5%	10.6%	9.6%
Income			
2021 Estimated Average Household Income	\$110,384	\$96,281	\$106,101
2021 Estimated Median Household Income	\$88,016	\$76,654	\$84,120
2021 Estimated Per Capita Income	\$72,793	\$56,637	\$56,451
Education (Age 25+)			
2021 Estimated Elementary (Grade Level 0 to 8)	0.4%	1.2%	1.2%
2021 Estimated Some High School (Grade Level 9 to 11)	1.0%	2.3%	1.9%
2021 Estimated High School Graduate	8.5%	10.2%	9.9%
2021 Estimated Some College	13.7%	16.6%	16.6%
2021 Estimated Associates Degree Only	4.5%	5.2%	5.3%
2021 Estimated Bachelors Degree Only	42.9%	37.5%	37.3%
2021 Estimated Graduate Degree	29.0%	27.0%	27.9%
Business			
2021 Estimated Total Businesses	4,204	13,393	20,343
2021 Estimated Total Employees	41,260	167,317	226,958
2021 Estimated Employee Population per Business	9.8	12.5	11.2
2021 Estimated Residential Population per Business	7.4	6.3	8.2





Licensed brokers in Oregon & Washington