- FOR LEASE -

# **CENTRAL BUSINESS DISTRICT** MICRO RETAIL

**GOVERNOR BUILDING** PORTLAND, OREGON

### **AVAILABLE NOW!**



LOCATION

126 SW Harvey Milk Street in downtown Portland, Oregon

**AVAILABLE SPACES** RENTAL RATES 548 USF ground floor retail space

\$1,300 gross/month (including NNN and utilities)

- **COMMENTS** Rare opportunity to lease small, charming, boutique retail space in the Central Business District.
  - Affordable short-term options.
  - Active, local, adjacent tenants include 2nd Avenue Records, Segway Tours, Pedego Electric Bikes and Mama Mia's Trattoria. The space is located across from the 2nd Avenue food cart pod including Mama Chow's, Cultured Caveman, El Pilon and many more.
  - Close proximity to nearby monthly/daily/hourly parking options, MAX Light Rail and Tri-Met bus lines with easy access to I-5, the Morrison Bridge off-ramp into downtown and Tom McCall Waterfront Park.
  - Market rate parking available for tenant.

TRAFFIC COUNTS

SW 2nd Ave 7,320 ADT ('16); SW Harvey Milk St 1,588 ADT ('18); Morrison Bridge Ramp | 58,441 ADT ('18)

**DEMOGRAPHICS** 

	.25 MILE	.5 MILE	1 MILE
Estimated Population 2019	633	6,187	36,325
Population Forecast 2024	641	6,305	37,459
Employees	17,435	59,895	117,064

Source: Regis - SitesUSA (2019)



**ASHLEY HEICHELBECH** KATHLEEN HEALY 503.274.0211

ashley@cra-nw.com kathleen@cra-nw.com Commercial Realty Advisors NW LLC 733 SW Second Avenue, Suite 200 Portland, Oregon 97204 www.cra-nw.com Licensed brokers in Oregon & Washington


## 126 SW HARVEY MILK ST | IMAGES







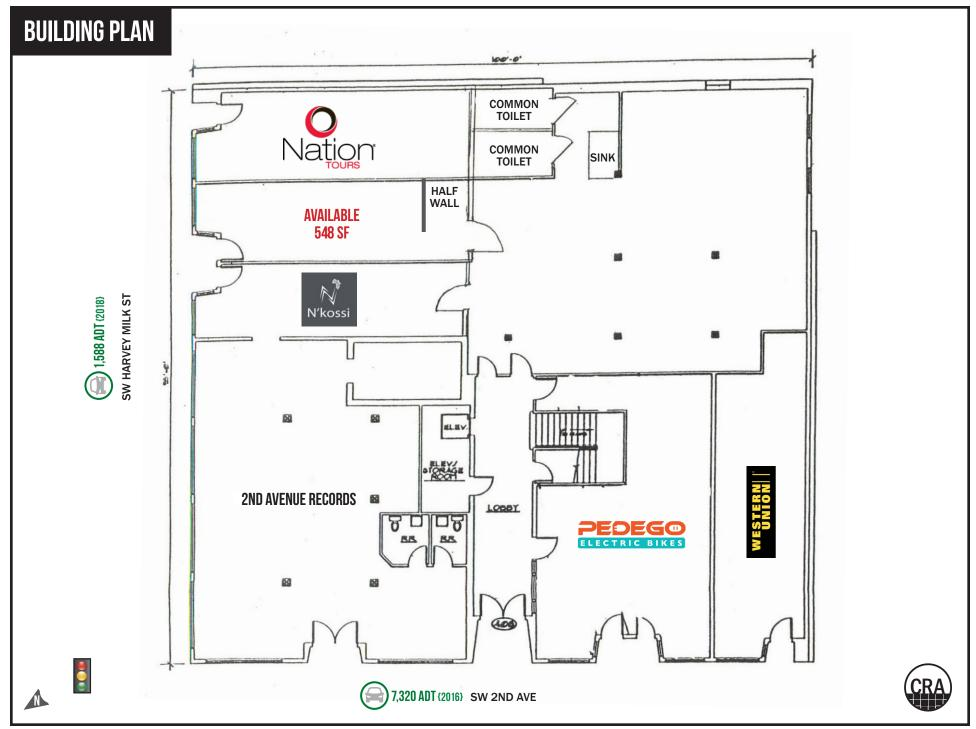


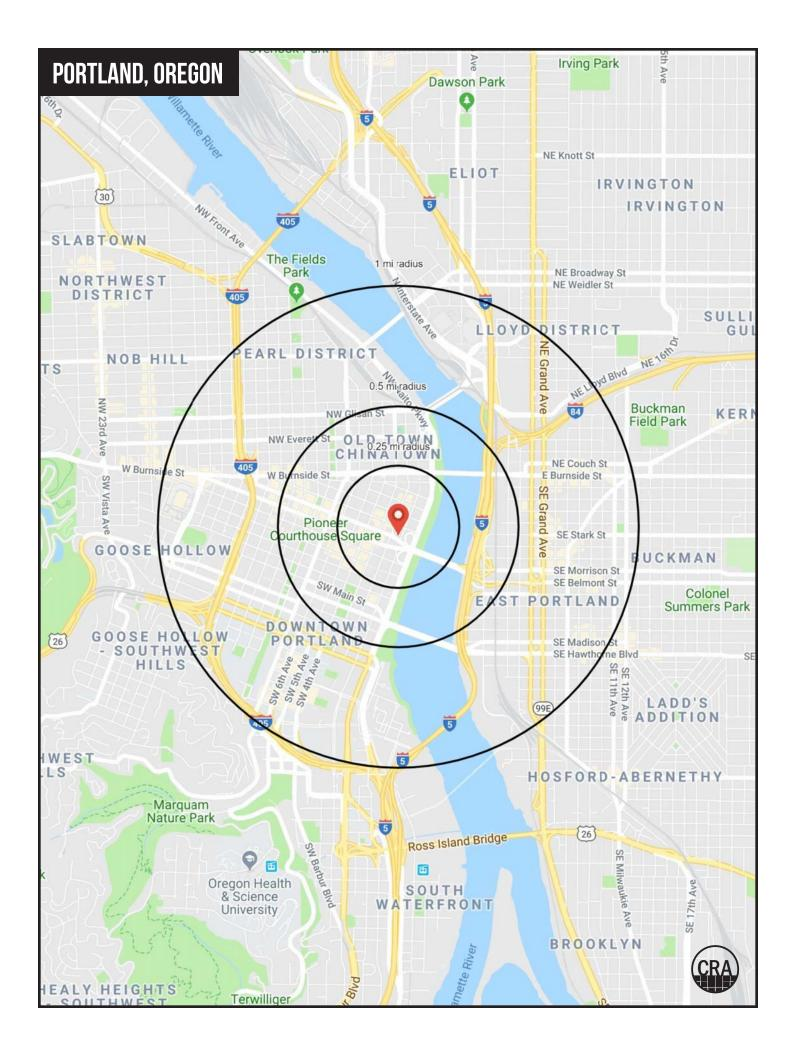












#### **FULL PROFILE**

#### 2000-2010 Census, 2019 Estimates with 2024 Projections

Calculated using Weighted Block Centroid from Block Groups



Lat/Lon: 45.5198/-122.6732

This report was produced using data from private and government sources deemed to be reliable. The information herein is provided without representation or warranty.

	<u> </u>			RF1
	W Harvey Milk Street and, OR 97204	0.25 mi radius	0.5 mi radius	1 mi radius
	2019 Estimated Population	633	6,187	36,325
N N	2024 Projected Population	641	6,305	37,459
POPULATION	2010 Census Population	603	5,238	29,193
] ]	2000 Census Population	689	3,929	19,848
B	Projected Annual Growth 2019 to 2024	0.3%	0.4%	0.6%
-	Historical Annual Growth 2000 to 2019	-0.4%	3.0%	4.4%
	2019 Estimated Households	234	3,340	22,696
DS	2024 Projected Households	247	3,530	24,015
ноиѕеногрѕ	2010 Census Households	212	2,749	17,526
崽	2000 Census Households	189	1,798	12,357
) OO	Projected Annual Growth 2019 to 2024	1.1%	1.1%	1.2%
Ĭ	Historical Annual Growth 2000 to 2019	1.3%	4.5%	4.4%
	2019 Est. Population Under 10 Years	0.6%	2.3%	4.7%
	2019 Est. Population 10 to 19 Years	3.2%	3.7%	6.8%
	2019 Est. Population 20 to 29 Years	23.6%	18.7%	25.1%
ш	2019 Est. Population 30 to 44 Years	28.3%	30.4%	27.9%
AGE	2019 Est. Population 45 to 59 Years	30.4%	27.7%	17.9%
	2019 Est. Population 60 to 74 Years	11.7%	14.4%	13.9%
	2019 Est. Population 75 Years or Over	2.2%	2.8%	3.8%
	2019 Est. Median Age	41.3	41.8	35.9
W	2019 Est. Male Population	76.7%	66.2%	55.9%
Ĕ ĸ	2019 Est. Female Population	23.3%	33.8%	44.1%
STA	2019 Est. Never Married	57.6%	51.9%	56.6%
Ä	2019 Est. Now Married	0.6%	13.6%	19.6%
& G	2019 Est. Separated or Divorced	38.9%	32.7%	21.2%
MARITAL STATUS & GENDER	2019 Est. Widowed	2.9%	1.9%	2.6%
	2019 Est. HH Income \$200,000 or More	_	7.5%	6.6%
	2019 Est. HH Income \$150,000 to \$199,999	_	3.9%	5.5%
	2019 Est. HH Income \$100,000 to \$149,999	_	10.5%	12.5%
	2019 Est. HH Income \$75,000 to \$99,999	2.0%	5.3%	9.7%
	2019 Est. HH Income \$50,000 to \$74,999	6.3%	11.3%	13.9%
I₩	2019 Est. HH Income \$35,000 to \$49,999	7.6%	5.5%	9.7%
INCOME	2019 Est. HH Income \$25,000 to \$34,999	10.5%	10.2%	8.3%
≧	2019 Est. HH Income \$15,000 to \$24,999	15.9%	10.2%	10.3%
	2019 Est. HH Income Under \$15,000	57.7%	35.6%	23.4%
	2019 Est. Average Household Income	\$19,354	\$60,922	\$69,954
	2019 Est. Median Household Income	\$10,345	\$38,292	\$51,120
	2019 Est. Per Capita Income	\$16,355	\$37,588	\$45,468
	2019 Est. Total Businesses	1,343	4,563	9,566
	2019 Est. Total Employees	17,435	59,895	117,064
	2010 Edit Foldi Employees	17,700	55,055	117,004

#### **FULL PROFILE**

#### 2000-2010 Census, 2019 Estimates with 2024 Projections

Calculated using Weighted Block Centroid from Block Groups



This report was produced using data from private and government sources deemed to be reliable. The information herein is provided without representation or warranty.

Lat/Lon: 45.5198/-122.6732

126 9	SW Harvey Milk Street			RF1
1	and, OR 97204	0.25 mi radius	0.5 mi radius	1 mi radius
	2019 Est. White	73.3%	73.4%	75.7%
١	2019 Est. Black	15.7%	13.1%	7.3%
RACE	2019 Est. Asian or Pacific Islander	3.6%	4.8%	8.1%
2	2019 Est. American Indian or Alaska Native	1.8%	2.0%	1.3%
	2019 Est. Other Races	5.6%	6.7%	7.7%
ပ	2019 Est. Hispanic Population	59	446	3,089
HISPANIC	2019 Est. Hispanic Population	9.3%	7.2%	8.5%
SP/	2024 Proj. Hispanic Population	9.4%	7.3%	8.8%
로	2010 Hispanic Population	9.2%	7.0%	5.9%
	2019 Est. Adult Population (25 Years or Over)	532	5,312	27,962
er)	2019 Est. Elementary (Grade Level 0 to 8)	3.3%	1.9%	1.8%
EDUCATION (Adults 25 or Older)	2019 Est. Some High School (Grade Level 9 to 11)	15.7%	6.5%	3.1%
ξō	2019 Est. High School Graduate	24.5%	16.0%	10.7%
UC,	2019 Est. Some College	29.7%	22.2%	20.3%
민쇎	2019 Est. Associate Degree Only	6.0%	4.8%	6.8%
₹	2019 Est. Bachelor Degree Only	15.0%	28.1%	34.4%
	2019 Est. Graduate Degree	5.8%	20.5%	22.9%
G	2019 Est. Total Housing Units	238	3,506	23,850
HOUSING	2019 Est. Owner-Occupied	0.4%	11.7%	13.3%
OU!	2019 Est. Renter-Occupied	98.0%	83.6%	81.9%
Ĭ	2019 Est. Vacant Housing	1.7%	4.7%	4.8%
%	2019 Homes Built 2010 or later	10.4%	4.6%	9.3%
BY YEAR	2019 Homes Built 2000 to 2009	0.8%	13.9%	18.5%
<b> </b>	2019 Homes Built 1990 to 1999	9.5%	9.5%	12.9%
Ē	2019 Homes Built 1980 to 1989	10.8%	9.1%	8.8%
🚆	2019 Homes Built 1970 to 1979	22.6%	16.8%	9.7%
MES BUILT	2019 Homes Built 1960 to 1969	6.0%	2.5%	5.2%
	2019 Homes Built 1950 to 1959	7.3%	4.9%	4.8%
오	2019 Homes Built Before 1949	31.0%	33.9%	26.0%
	2019 Home Value \$1,000,000 or More	-	5.3%	3.6%
	2019 Home Value \$500,000 to \$999,999	77.9%	37.9%	38.9%
	2019 Home Value \$400,000 to \$499,999	11.0%	26.7%	17.7%
Ø	2019 Home Value \$300,000 to \$399,999	11.0%	34.2%	35.2%
UE	2019 Home Value \$200,000 to \$299,999	-	4.3%	10.8%
Æ	2019 Home Value \$150,000 to \$199,999	-	0.5%	0.7%
E \	2019 Home Value \$100,000 to \$149,999	-	-	0.7%
HOME VALUES	2019 Home Value \$50,000 to \$99,999	-	0.1%	0.7%
I	2019 Home Value \$25,000 to \$49,999	-	0.1%	0.2%
	2019 Home Value Under \$25,000	-	0.6%	0.7%
	2019 Median Home Value	\$567,017	\$456,472	\$460,326
	2019 Median Rent	\$648	\$757	\$1,080

#### **FULL PROFILE**

#### 2000-2010 Census, 2019 Estimates with 2024 Projections

Calculated using Weighted Block Centroid from Block Groups



Lat/Lon: 45.5198/-122.6732

This report was produced using data from private and government sources deemed to be reliable. The information herein is provided without representation or warrantly.

				RF1
	SW Harvey Milk Street and, OR 97204	0.25 mi radius	0.5 mi radius	1 mi radius
FOILI		205	F 000	00.070
	2019 Est. Labor Population Age 16 Years or Over	625	5,962	33,872
LABOR FORCE	2019 Est. Civilian Employed	23.2%	48.7%	60.7%
	2019 Est. Civilian Unemployed	3.0%	2.9%	3.2%
%	2019 Est. in Armed Forces	70.00/	40.00/	- 00.40/
8	2019 Est. not in Labor Force	73.8%	48.3%	36.1%
ב ן	2019 Labor Force Males	76.9%	66.6%	56.3%
	2019 Labor Force Females	23.1%	33.4%	43.7%
	2019 Occupation: Population Age 16 Years or Over	145	2,905	20,545
	2019 Mgmt, Business, & Financial Operations	14.7%	28.3%	22.8%
-	2019 Professional, Related	17.2%	25.9%	32.7%
OCCUPATION	2019 Service	25.7%	15.3%	14.3%
ΤΑς	2019 Sales, Office	23.2%	19.1%	20.9%
SUF.	2019 Farming, Fishing, Forestry	-	-	0.4%
၁၁	2019 Construction, Extraction, Maintenance	5.6%	2.8%	3.3%
	2019 Production, Transport, Material Moving	13.6%	8.6%	5.7%
	2019 White Collar Workers	55.0%	73.3%	76.4%
	2019 Blue Collar Workers	45.0%	26.7%	23.6%
_	2019 Drive to Work Alone	57.2%	40.5%	43.6%
פַֿן	2019 Drive to Work in Carpool	5.6%	4.1%	5.3%
TRANSPORTATION TO WORK	2019 Travel to Work by Public Transportation	19.8%	14.9%	17.0%
% ⊗	2019 Drive to Work on Motorcycle	-	0.1%	0.2%
S O	2019 Walk or Bicycle to Work	13.9%	26.3%	23.6%
₹	2019 Other Means	0.6%	2.9%	1.2%
⊭	2019 Work at Home	2.9%	11.1%	9.0%
ш	2019 Travel to Work in 14 Minutes or Less	12.5%	34.8%	27.6%
TIME	2019 Travel to Work in 15 to 29 Minutes	20.7%	25.3%	38.4%
	2019 Travel to Work in 30 to 59 Minutes	19.6%	21.8%	25.5%
RAVEL	2019 Travel to Work in 60 Minutes or More	4.9%	3.9%	5.4%
TR	2019 Average Travel Time to Work	22.6	17.5	20.6
	2019 Est. Total Household Expenditure	\$5.96 M	\$165.69 M	\$1.23 B
	2019 Est. Apparel	\$205.8 K	\$5.88 M	\$43.78 M
	2019 Est. Contributions, Gifts	\$296.92 K	\$9.46 M	\$70.29 M
Ē	2019 Est. Education, Reading	\$199.19 K	\$5.85 M	\$41.74 M
🖁	2019 Est. Entertainment	\$303.93 K	\$9.08 M	\$68.13 M
🗒	2019 Est. Food, Beverages, Tobacco	\$964.81 K	\$25.7 M	\$191.04 M
CONSUMER EXPENDITURE	2019 Est. Furnishings, Equipment	\$188.36 K	\$5.62 M	\$42.36 M
#	2019 Est. Health Care, Insurance	\$533.62 K	\$14.67 M	\$110.03 M
اگر ا	2019 Est. Household Operations, Shelter, Utilities	\$2.11 M	\$55.83 M	\$411.7 M
ž	2019 Est. Miscellaneous Expenses	\$113.17 K	\$3.18 M	\$23.55 M
ا ق	l ·			\$16.63 M
				\$215.71 M
ပိ	2019 Est. Personal Care 2019 Est. Transportation	\$79.56 K \$967 K	\$2.23 M \$28.19 M	\$16.63



#### INITIAL AGENCY DISCLOSURE (OAR 863-015-215(4))

Consumers: This pamphlet describes the legal obligations of Oregon real estate licensees to consumers. Real estate brokers and principal real estate brokers are required to provide this information to you when they first contact you. A licensed real estate broker or principal broker need not provide the pamphlet to a party who has, or may be reasonably assumed to have, received a copy of the pamphlet from another broker. This pamphlet is informational only. Neither the pamphlet nor its delivery to you may be interpreted as evidence of intent to create an agency relationship between you and a broker or a principal broker.

#### **Real Estate Agency Relationships**

An "agency" relationship is a voluntary legal relationship in which a licensed real estate broker or principal broker (the "agent") agrees to act on behalf of a buyer or a seller (the "client") in a real estate transaction. Oregon law provides for three types of agency relationships between real estate agents and their clients:

Seller's Agent -- Represents the seller only.

Buyer's Agent -- Represents the buyer only.

Disclosed Limited Agent -- Represents both the buyer and seller, or multiple buyers who want to purchase the same property. This can be done only with the written permission of all clients.

The actual agency relationships between the seller, buyer and their agents in a real estate transaction must be acknowledged at the time an offer to purchase is made Please read this pamphlet carefully before entering into an agency relationship with a

#### Definition of "Confidential Information"

Generally, licensees must maintain confidential information about their clients. "Confidential information" is information communicated to a real estate licensee or the licensee's agent by the buyer or seller of one to four residential units regarding the real property transaction, including but not limited to price, terms, financial qualifications or motivation to buy or sell. "Confidential information" does not mean information that:

- The buyer instructs the licensee or the licensee's agent to disclose about the buyer to the seller, or the seller instructs the licensee or the licensee's agent to disclose about the seller to the buyer; and
- The licensee or the licensee's agent knows or should know failure to disclose would constitute fraudulent representation.

#### **Duties and Responsibilities of a Seller's Agent**

Under a written listing agreement to sell property, an agent represents only the seller unless the seller agrees in writing to allow the agent to also represent the buyer.

An agent who represents only the seller owes the following affirmative duties to the seller, the other parties and the other parties' agents involved in a real estate transaction:

- To deal honestly and in good faith;
- To present all written offers, notices and other communications to and 2. from the parties in a timely manner without regard to whether the property is subject to a contract for sale or the buyer is already a party to a contract to purchase; and
- To disclose material facts known by the agent and not apparent or readily ascertainable to a party.

A seller's agent owes the seller the following affirmative duties:

- To exercise reasonable care and diligence;
- 2. To account in a timely manner for money and property received from or on behalf of the seller; To be loyal to the seller by not taking action that is adverse or
- 3 detrimental to the seller's interest in a transaction;
- To disclose in a timely manner to the seller any conflict of interest, existing or contemplated;
- 5. To advise the seller to seek expert advice on matters related to the transaction that are beyond the agent's expertise;
- 6. To maintain confidential information from or about the seller except under subpoena or court order, even after termination of the agency relationship; and
- 7. Unless agreed otherwise in writing, to make a continuous, good faith effort to find a buyer for the property, except that a seller's agent is not required to seek additional offers to purchase the property while the property is subject to a contract for sale.

None of these affirmative duties of an agent may be waived, except (7). The affirmative duty listed in (7) can only be waived by written agreement between seller and agent.

Under Oregon law, a seller's agent may show properties owned by another seller to a prospective buyer and may list competing properties for sale without breaching any

Unless agreed to in writing, an agent has no duty to investigate matters that are outside the scope of the agent's expertise, including but not limited to investigation of the condition of property, the legal status of the title or the seller's past conformance with law.

#### Duties and Responsibilities of a Buyer's Agent

An agent, other than the seller's agent, may agree to act as the buyer's agent only. The buyer's agent is not representing the seller, even if the buyer's agent is receiving compensation for services rendered, either in full or in part, from the seller or through the seller's agent.

An agent who represents only the buyer owes the following affirmative duties to the buyer, the other parties and the other parties' agents involved in a real estate transaction:

- To deal honestly and in good faith; 1.
- To present all written offers, notices and other communications to and 2. from the parties in a timely manner without regard to whether the property is subject to a contract for sale or the buyer is already a party to a contract to purchase; and
- To disclose material facts known by the agent and not apparent or readily ascertainable to a party.

A buyer's agent owes the buyer the following affirmative duties:

- To exercise reasonable care and diligence;
- To account in a timely manner for money and property received from or on behalf of the buyer;
- To be loyal to the buyer by not taking action that is adverse or detrimental to the buyer's interest in a transaction;
- To disclose in a timely manner to the buyer any conflict of interest, existing or contemplated;
- To advise the buyer to seek expert advice on matters related to the transaction that are beyond the agent's expertise;
- To maintain confidential information from or about the buyer except under subpoena or court order, even after termination of the agency relationship; and
- Unless agreed otherwise in writing, to make a continuous, good faith effort to find property for the buyer, except that a buyer's agent is not required to seek additional properties for the buyer while the buyer is subject to a contract for purchase.

None of these affirmative duties of an agent may be waived, except (7). The affirmative duty listed in (7) can only be waived by written agreement between buyer and agent.

Under Oregon law, a buyer's agent may show properties in which the buyer is interested to other prospective buyers without breaching an affirmative duty to the buyer.

Unless agreed to in writing, an agent has no duty to investigate matters that are outside the scope of the agent's expertise, including but not limited to investigation of the condition of property, the legal status of the title or the seller's past conformance

#### Duties and Responsibilities of an Agent Who Represents More than One Client in a Transaction

One agent may represent both the seller and the buyer in the same transaction, or multiple buyers who want to purchase the same property, only under a written "Disclosed Limited Agency Agreement" signed by the seller and buyer(s).

Disclosed Limited Agents have the following duties to their clients:

- To the seller, the duties listed above for a seller's agent;
- To the buyer, the duties listed above for a buyer's agent; and b.
- To both buyer and seller, except with express written permission of the respective person, the duty not to disclose to the other person:
  - That the seller will accept a price lower or terms less favorable than the listing price or terms;
  - That the buyer will pay a price greater or terms more favorable than the offering price or terms; or
  - Confidential information as defined above.

Unless agreed to in writing, an agent has no duty to investigate matters that are outside the scope of the agent's expertise.

When different agents associated with the same principal broker (a real estate licensee who supervises other agents) establish agency relationships with different parties to the same transaction, only the principal broker will act as a Disclosed Limited Agent for both the buyer and seller. The other agents continue to represent only the party with whom the agents have already established an agency relationship unless all parties agree otherwise in writing. The principal real estate broker and the real estate licensees representing either seller or buyer shall owe the following duties to the seller and buyer:

- To disclose a conflict of interest in writing to all parties;
- 2. To take no action that is adverse or detrimental to either party's interest in the transaction; and
- To obey the lawful instructions of both parties.

No matter whom they represent, an agent must disclose information the agent knows or should know that failure to disclose would constitute fraudulent misrepresentation.

You are encouraged to discuss the above information with the licensee delivering this pamphlet to you. If you intend for that licensee, or any other Oregon real estate licensee, to represent you as a Seller's Agent, Buyer's Agent, or Disclosed Limited Agent, you should have a specific discussion with the agent about the nature and scope of the agency relationship. Whether you are a buyer or seller, you cannot make a licensee your agent without the licensee's knowledge and consent, and an agent cannot make you a client without your knowledge and consent.